

Combatting Online Fraud: Advancing Fraud Detection in Internet Loans through Deep Learning Innovations

Sundeep Kumar^{1*}, K. Srija¹, D. Ramcharan¹, B. Jhansi¹, J. Bhavani¹, L. Ganesh¹

¹Department of CSIT, Sree Dattha Institute of Engineering and Science, Sheriguda, Hyderabad, Telangana, India

Corresponding E-mail: sandeep@sreedattha.ac.in

Abstract

With the advent of digital technology and the prevalence of online transactions, there has been a surge in different forms of fraud, particularly within the financial sector. Internet loans, while providing a convenient means for individuals to obtain rapid financial aid, have unfortunately become a prime target for deceitful schemes. Conventional fraud detection systems commonly depend on rule-based methods and statistical models. Rule-based systems employ pre-established rules to identify transactions that exhibit certain patterns indicative of fraudulent activity. Statistical models, such as logistic regression, analyze historical transaction data to identify anomalies. Although these methods have proven to be valuable, they frequently encounter difficulties in identifying intricate, non-linear patterns that are indicative of fraudulent activity in online loan applications. Hence, it is crucial to effectively and efficiently combat fraudulent activities. Identifying fraudulent activity in online loan applications is of utmost importance for financial institutions. It allows them to uphold trust, minimize financial losses, and adhere to regulatory obligations. Deep learning, a subset of AI, has demonstrated immense potential in bolstering fraud detection capabilities by effectively analyzing vast amounts of data and detecting intricate patterns. These models provide cutting-edge techniques for analyzing large volumes of data, allowing for the detection of intricate and complex fraud patterns that may go unnoticed using conventional methods. As an AI researcher, this study focuses on developing a deep learning anti-fraud model for Internet loan applications. The aim is to enhance model accuracy by utilizing advanced neural network architectures, improve real-time processing capabilities, incorporate explainable AI techniques for better transparency, and utilize unsupervised learning methods to detect previously unknown fraud patterns. In order to create a secure digital lending environment and outsmart fraudsters, it is crucial for data scientists, cybersecurity experts, and financial institutions to collaborate and work together.

Keywords: Artificial intelligence, Internet loan fraud, Cyber security, Machine learning.

1. Introduction

The project aims to develop an advanced neural network architecture specifically tailored for detecting fraud in internet loan applications. With the increasing prevalence of online lending platforms, the risk of fraudulent activities has become a significant concern for financial institutions. Traditional methods of fraud detection often fall short in accurately identifying fraudulent applications due to the evolving nature of fraudulent tactics. Therefore, the proposed neural network architecture seeks to leverage the power of deep learning and advanced algorithms to enhance the accuracy and efficiency of fraud detection in this domain. At its core, the neural network architecture will employ a combination of deep learning techniques and possibly attention mechanisms to effectively analyze various aspects of loan applications. These aspects may include applicant information, financial data, transaction history, and behavioral patterns. By processing large volumes of data, the neural network will learn intricate patterns indicative of fraudulent behavior, enabling it to differentiate between genuine and suspicious applications with high precision.



One of the key challenges in fraud detection is dealing with imbalanced datasets where legitimate loan applications significantly outnumber fraudulent ones. To address this issue, the neural network architecture will incorporate techniques such as oversampling, undersampling, or the use of specialized loss functions to ensure robust performance even in imbalanced scenarios. Additionally, the model will be designed to continuously adapt and learn from new data, allowing it to stay ahead of emerging fraud schemes. Moreover, interpretability and explainability are crucial considerations in the context of fraud detection, especially in highly regulated industries like finance. Therefore, efforts will be made to incorporate transparency mechanisms into the neural network architecture, enabling stakeholders to understand how decisions are made and providing insights into the reasoning behind fraud predictions.

2. Literature Survey

Xu, et al. [1] Proposed experimental results showed that the fraud prediction model based on the GTWE algorithm achieved outstanding classification effect and stability with satisfactory interpretability. Meanwhile, the fraud probability of customers detected by the fraud prediction model was as high as 84.19%, indicating that App behaviors had a considerable impact on predicting fraud in online loan applications. Mytnyk, et al. [2] Proposed model was based on an artificial neural network, effectively improved the accuracy of fraudulent transaction detection. The results of the different algorithms were visualized, and the logistic regression algorithm performed the best, with an output AUC value of approximately 0.946. The stacked generalization showed a better AUC of 0.954. The recognition of banking fraud using artificial intelligence algorithms was a topical issue in our digital society. Lakshmi, et al. [3] Proposed, the survey of current strategies utilized in credit card fraud detection was depicted. This study employed Principal Component Analysis (PCA) to perform feature selection and speed up the learning process. The comparison outcomes demonstrated that Random Forest (RF) outperformed Decision Tree.

Sharma, et al. [4] Proposed work analyzed the performance of unsupervised learning techniques such as k-means clustering on a credit card fraud detection dataset. A Particle swarm optimization and k-means clustering hybrid model were proposed for the same, aiming to further research in this area. The model based on the proposed approach improved the performance of the k-means clustering approach. Our Hybrid approach showed better accuracy, precision, and recall than the k-means clustering approach. Yedukondalu, et al. [5] Proposed research work made use of random forest and XGBOOST algorithms. A big public loan dataset, such as that from Lending Club, was used to detect fraud. A random forest was used to fill in the missing values initially. The most discriminating features were then chosen using the XGBoost algorithm. Such a basic and successful model could have improved the use of machine learning for detecting frauds in Internet loan. Zhan, et al. [6] Proposed a new way to extract features automatically from a borrower's phone network graph using neural networks to detect fraudulent loans, which not only overcame the above issue but also captured features that were hard to fake. This method yielded strong results.

Nwade, et al. [7] proposed the evaluation of results, that was done by comparing its performance with the classifier using accuracy metrics. The model implementation was done using the Python programming language. The data was passed into MLP with an algorithm classifier and the results were obtained with an accuracy of 93% and 99% respectively. Reddy, et al. [8] Proposed method solved the problem by first cleaning and normalizing the data, then using Kernel principal component analysis to extract features. Finally, it utilized these features to train a model with CNN-BiLS TM, a neural network architecture that combined the best parts of the Bidirectional Long Short-Term Memory (BiLS TM) network and the Convolution Neural Network (CNN).

Mizher, et al. [9] Proposed model was evaluated and compared when dealing with large amounts of data using a highly imbalanced real-world credit card fraud detection dataset. Python programming



languages were used to preprocess the data and test the model's measurements and performance. As observed in the results, an accuracy of 99.7% using the Random Forest classifier was obtained. Achary, et al. [10] Proposed algorithm was utilized to analyze the resampled dataset, minimizing the high-class imbalance. Numerous intelligent algorithms were analyzed on a public dataset to determine the correlation of certain factors with fraudulence. Data was analyzed using the proposed algorithm for enhanced accuracy.

Bajracharya, et al. [11] Proposed some key potential directions to inspire intelligent solutions for defending and mitigating against cyberattacks. Analyzed the current scenario of cybersecurity risks and provided a comprehensive overview of the recent approaches in evolving cybersecurity and fraud detection practices at scale. Reviewed new challenges in effective cybersecurity measures and financial fraud detection. Fanai, et al. [12] Proposed approach was found to improve the performance of the employed deep learning-based classifiers in the experimental evaluations. Specifically, the utilized deep learning classifiers trained on the transformed dataset by the deep Autoencoder significantly outperformed their baseline classifiers trained on the original data in terms of all performance measures.

3. Proposed Methodology

The proposed system aims to revolutionize the detection of fraudulent activities in online loan applications using cutting-edge neural network technology. This system integrates a multi-layered neural network architecture trained on vast datasets of historical loan application data, including both legitimate and fraudulent cases. By leveraging sophisticated algorithms and advanced machine learning techniques, the model can effectively identify patterns, anomalies, and subtle indicators associated with fraudulent behavior.

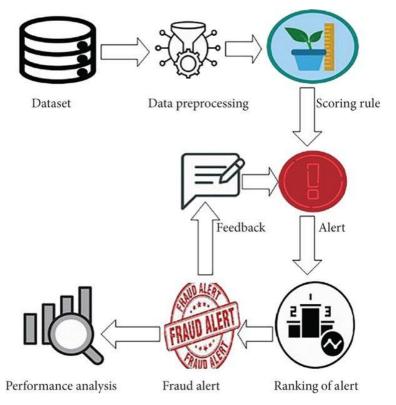


Figure 1: Proposed system architecture of internet loan fraud prediction.

— User Interface (UI): The project includes a graphical user interface (GUI) built using Tkinter, a standard GUI library for Python. Various buttons are provided to perform different tasks like uploading the dataset, preprocessing, applying SMOTE (Synthetic Minority Over-sampling



Technique), data splitting, training and evaluating machine learning models, making predictions, and displaying comparison graphs.

- Data Handling and Preprocessing: Users can upload datasets containing information about internet loan applications. The uploaded dataset is then preprocessed, which involves handling missing values, encoding categorical variables using LabelEncoder, and visualizing the distribution of the target variable ('isFraud') using count plots.
- Handling Class Imbalance: The project addresses the issue of class imbalance by applying Synthetic Minority Over-sampling Technique (SMOTE) to balance the distribution of the target variable ('isFraud').
- Model Training and Evaluation: Two types of classifiers are implemented: Random Forest Classifier and a custom Artificial Neural Network (ANN) classifier. The Random Forest Classifier is trained on the preprocessed dataset and evaluated using various metrics such as precision, recall, F1-score, accuracy, confusion matrix, and classification report. The custom ANN classifier is constructed using TensorFlow/Keras. It consists of multiple dense layers with ReLU activation functions for hidden layers and a sigmoid activation function for the output layer. The model is trained, and its performance is evaluated similarly to the Random Forest Classifier.
- Prediction: Users can make predictions on new datasets using the trained models. The uploaded dataset undergoes preprocessing, and then predictions are made using both Random Forest and ANN classifiers. Predictions are displayed along with the input data.
- Comparison Graph: The project provides functionality to compare the performance of Random Forest and ANN classifiers using a bar graph. Metrics such as precision, recall, F1score, and accuracy are compared for both classifiers.

3.1 ANN Classifier

Although today the Perceptron is widely recognized as an algorithm, it was initially intended as an image recognition machine. It gets its name from performing the human-like function of perception, seeing, and recognizing images. Interest has been centered on the idea of a machine which would be capable of conceptualizing inputs impinging directly from the physical environment of light, sound, temperature, etc. — the "phenomenal world" with which we are all familiar — rather than requiring the intervention of a human agent to digest and code the necessary information. Rosenblatt's perceptron machine relied on a basic unit of computation, the neuron. Just like in previous models, each neuron has a cell that receives a series of pairs of inputs and weights. The major difference in Rosenblatt's model is that inputs are combined in a weighted sum and, if the weighted sum exceeds a predefined threshold, the neuron fires and produces an output.

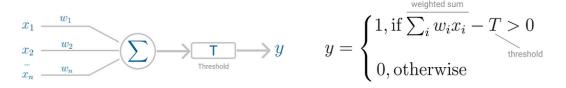


Figure 2: Perceptron neuron model (left) and threshold logic (right).

Threshold T represents the activation function. If the weighted sum of the inputs is greater than zero the neuron outputs the value 1, otherwise the output value is zero.



Perceptron for Binary Classification

With this discrete output, controlled by the activation function, the perceptron can be used as a binary classification model, defining a linear decision boundary.

It finds the separating hyperplane that minimizes the distance between misclassified points and the decision boundary. The perceptron loss function is defined as below:

$$\underline{D(w,c)}_{\text{distance}} = -\sum_{i \in \mathbf{M}} y_i^{\text{output}} (x_i w_i + c)$$

misclassified observations

To minimize this distance, perceptron uses stochastic gradient descent (SGD) as the optimization function. If the data is linearly separable, it is guaranteed that SGD will converge in a finite number of steps. The last piece that Perceptron needs is the activation function, the function that determines if the neuron will fire or not. Initial Perceptron models used sigmoid function, and just by looking at its shape, it makes a lot of sense! The sigmoid function maps any real input to a value that is either 0 or 1 and encodes a non-linear function. The neuron can receive negative numbers as input, and it will still be able to produce an output that is either 0 or 1. The reason why ReLU became more adopted is that it allows better optimization using SGD, more efficient computation and is scale-invariant, meaning, its characteristics are not affected by the scale of the input. The neuron receives inputs and picks an initial set of weights random. These are combined in weighted sum and then ReLU, the activation function, determines the value of the output.



Figure 3: Perceptron neuron model (left) and activation function (right).

Perceptron uses SGD to find, or you might say learn, the set of weight that minimizes the distance between the misclassified points and the decision boundary. Once SGD converges, the dataset is separated into two regions by a linear hyperplane. Although it was said the Perceptron could represent any circuit and logic, the biggest criticism was that it couldn't represent the XOR gate, exclusive OR, where the gate only returns 1 if the inputs are different. This was proved almost a decade later and highlights the fact that Perceptron, with only one neuron, can't be applied to non-linear data.

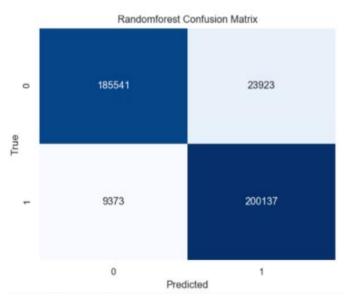
4. Results and Discussion

Figure 4 compares the predicted labels with the actual labels from the testing set to create a confusion matrix. The confusion matrix will have four components: true positives (TP), true negatives (TN), false positives (FP), and false negatives (FN). A confusion matrix is a useful tool for evaluating the performance of a classification model, including artificial neural networks (ANNs), in detecting internet loan fraud as shown in Figure 5. In a confusion matrix, the true labels are compared against the predicted labels generated by the model. The matrix typically consists of four quadrants: true positives (TP), true negatives (TN), false positives (FP), and false negatives (FN). Here's how you can interpret each quadrant in the context of internet loan fraud detection:



- True Positives (TP): The cases where the model correctly predicts instances of internet loan fraud. These are the cases where the model predicted fraud, and it was indeed fraud.
- True Negatives (TN): The cases where the model correctly predicts non-fraudulent instances. These are the cases where the model predicted no fraud, and there was indeed no fraud.
- False Positives (FP): The cases where the model incorrectly predicts fraud. These are the cases where the model predicted fraud, but it was not fraud.
- False Negatives (FN): The cases where the model incorrectly predicts non-fraudulent instances as fraudulent. These are the cases where the model predicted no fraud, but it was fraud.

According to Figure 6, a comparison graph for Random Forest (RF) and Artificial Neural Network (ANN) typically illustrates their performance across various metrics, such as accuracy, precision, recall, F1-score, Accuracy. These metrics help in evaluating how well each model detects fraud in loan applications. The graph would visually depict which model performs better across different evaluation criteria.





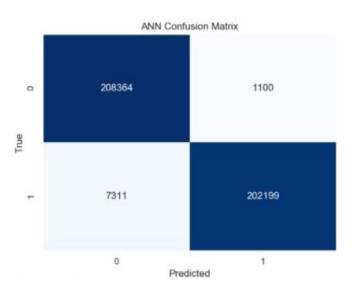


Figure 5: Confusion Matrix of ANN Model.

ResMilitaris, vol.14 n°, 4 ISSN: 2265-6294 (2024)





Figure 6: Performance Comparison of ANN and RFC models.

Table 1 illustrates the performance comparison between the Random Forest Classifier and the Artificial Neural Network (ANN) model for the task of fraud detection in internet loan applications. Four key performance metrics, namely accuracy, precision, recall, and F1 score, are evaluated for both models.

- Accuracy:
 - Random Forest Classifier: Achieves an accuracy of 92%, indicating that 92% of the predictions made by the model are correct.
 - ANN Model: Demonstrates higher accuracy, reaching 97%, which suggests that the ANN model performs better in accurately classifying instances as fraud or non-fraud.

- Precision:

- Random Forest Classifier: The precision of 92% indicates that out of all the instances predicted as fraud by the model, 92% are actually fraudulent.
- ANN Model: Exhibits higher precision at 98%, indicating a better ability to correctly identify instances of fraud.

- Recall:

- Random Forest Classifier: Achieves a recall rate of 92%, suggesting that 92% of all actual fraudulent instances are correctly identified by the model.
- ANN Model: Attains a recall rate of 97%, indicating that the ANN model effectively captures 97% of all fraudulent instances.
- F1 Score:
 - Random Forest Classifier: The F1 score, which is the harmonic mean of precision and recall, is 92%, indicating a balanced performance in terms of precision and recall.
 - ANN Model: Shows an F1 score of 97%, suggesting a balanced performance between precision and recall, and overall effectiveness in fraud detection.



MetricRandom Forest ClassifierANN ModelAccuracy92%97%Precision92%98%Recall92%97%F1 Score92%97%

 Table 1: Performance Comparison of Random Forest Classifier and ANN Model for Fraud

 Detection

5. Conclusion

In conclusion, the implementation of advanced neural network architectures offers a promising solution for detecting fraud in internet loan applications. These models leverage intricate patterns and vast data sets to effectively identify fraudulent behaviors with high accuracy. By employing sophisticated algorithms, they enhance the detection capabilities, minimizing risks for lenders and safeguarding against fraudulent activities. The adaptability of these architectures enables continuous learning and refinement, ensuring robust performance in combating evolving fraud tactics. The future scope for advanced neural network architectures in detecting fraud in internet loan applications is promising. These architectures can leverage deep learning techniques to enhance detection accuracy and efficiency. With the continuous advancements in computational power and data availability, neural networks can handle complex patterns and behaviors associated with fraudulent activities more effectively. Incorporating techniques ANN can improve feature extraction and temporal modeling, enabling better fraud detection in real-time. Additionally, integrating attention mechanisms can further enhance the models' ability to adapt and learn from evolving fraud tactics. Furthermore, the deployment of federated learning approaches can ensure privacy and security while leveraging decentralized data sources for training robust fraud detection models. Continuous research and development in this area will likely lead to even more sophisticated neural network architectures tailored for internet loan application fraud detection, contributing to a safer and more secure online lending environment.

References

- Xu, Meiling, Yongqiang Fu, and Boping Tian. "An ensemble fraud detection approach for online loans based on application usage patterns." *Journal of Intelligent & Fuzzy Systems* Preprint (2023): 1-14.
- [2] Mytnyk, Bohdan, Oleksandr Tkachyk, Nataliya Shakhovska, Solomiia Fedushko, and Yuriy Syerov. "Application of Artificial Intelligence for Fraudulent Banking Operations Recognition." *Big Data and Cognitive Computing* 7, no. 2 (2023): 93.
- [3] Lakshmi, Y. Vijaya, Y. Sahithi Priyanka, A. Harika, N. Rajitha, and D. Bhargavi. "Machine Learning based Credit Card Fraud Detection." In 2023 International Conference on Sustainable Computing and Data Communication Systems (ICSCDS), pp. 299-305. IEEE, 2023.
- [4] Sharma, Nityanand, and Vivek Ranjan. "Credit Card Fraud Detection: A Hybrid of PSO and K-Means Clustering Unsupervised Approach." In 2023 13th International Conference on Cloud Computing, Data Science & Engineering (Confluence), pp. 445-450. IEEE, 2023.
- [5] Yedukondalu, G., K. Thrilokya, T. Manish Reddy, and K. Sri Vasavi. "Antifraud Model For Internet Loan Using Machine Learning." In 2021 5th International Conference on Electronics, Communication and Aerospace Technology (ICECA), pp. 1534-1537. IEEE, 2021.



- [6] Zhan, Qing, and Hang Yin. "A loan application fraud detection method based on knowledge graph and neural network." In *Proceedings of the 2nd International Conference on Innovation in Artificial Intelligence*, pp. 111-115. 2018.
- [7] Nwade, I., P. Ozoh, M. Olayiwola, M. Ibrahim, M. Kolawole, O. Olubusayo, A. Adigun, and K. Ogundoyin. "DEVELOPMENT OF CREDIT CARDS FRAUD DETECTION MODEL." *LAUTECH Journal of Engineering and Technology* 17, no. 2 (2023): 1-8.
- [8] Reddy, N. Madhusudhana, K. A. Sharada, Daniel Pilli, R. Nithya Paranthaman, K. Subba Reddy, and Amit Chauhan. "CNN-Bidirectional LSTM based Approach for Financial Fraud Detection and Prevention System." In 2023 International Conference on Sustainable Computing and Smart Systems (ICSCSS), pp. 541-546. IEEE, 2023.
- [9] Mizher, Mohammad Ziad, and Ali Bou Nassif. "Deep CNN approach for Unbalanced Credit Card Fraud Detection Data." In 2023 Advances in Science and Engineering Technology International Conferences (ASET), pp. 1-7. IEEE, 2023.
- [10] Achary, Rathnakar, and Chetan J. Shelke. "Fraud Detection in Banking Transactions Using Machine Learning." In 2023 International Conference on Intelligent and Innovative Technologies in Computing, Electrical and Electronics (IITCEE), pp. 221-226. IEEE, 2023.
- [11] Bajracharya, Aakriti, Barron Harvey, and Danda B. Rawat. "Recent Advances in Cybersecurity and Fraud Detection in Financial Services: A Survey." In 2023 IEEE 13th Annual Computing and Communication Workshop and Conference (CCWC), pp. 0368-0374. IEEE, 2023.
- [12] Fanai, Hosein, and Hossein Abbasimehr. "A novel combined approach based on deep Autoencoder and deep classifiers for credit card fraud detection." *Expert Systems with Applications* 217 (2023): 119562.
- [13] Singh, Nikita. "Application of Classification and Regression Techniques in Bank Fraud Detection." In *Machine Learning in Healthcare and Security*, pp. 3-24. CRC Press, 2024.