

### TURNING AND STATISTICAL ANALYZER CUTTING TOOL

<sup>1</sup>T.Madhavi,<sup>2</sup>T.Vinay

<sup>12</sup>Associate Professor

#### Department Of Mechanical Engineering Sree Chaitanya College of Engineering, Karimnagar

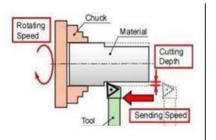
**ABSTRACT:** One of the most frequent requests from clients when machining a variety of materials is to have the surface finish finished. Consequently, controlling the required surface quality throughout the turning process depends heavily on the availability of better cutting settings.

One of the most basic machining processes used in production is the turning process. Numerous elements impact the turning process, such as the cutting depth, feed rate, cutting conditions, geometry of the tool, and speed of cutting.One of the hardest things about machining is getting the machined piece to have the proper surface quality. This is due to the fact that a technique's parameters, whether directly or indirectly, have a significant influence on quality. On the other hand, the procedure parameters are significantly influenced to differing degrees by distinct replies. Here, we're trying to increase the device's strength by applying various weights and seeing how it reacts

#### . I.INTRODUCTION 1.1. BACKGROUND

The challenge of modern machining industries is mostly centered around the accomplishment of high caliber, regarding work piece dimensional exactness, surface completion. The machinability of the materials is dictated by surface completion. Surface harshness is a significant proportion of item quality since it extraordinarily impacts the exhibition of mechanical parts just as generation cost. Enhancement of machining parameters builds the utility for machining financial matters, yet additionally the item quality increments as it were. EN31 is a top notch, high pliable, combination steel and joins high rigidity, stun. EN31 is most appropriate for the assembling of parts, for example, substantial axles and shafts, riggings, jolts and studs. EN31 is equipped for holding great effect esteems at low temperatures. Since Turning is the essential task in a large portion of the generation procedure in the business, surface completion of turned segments has more noteworthy effect on the nature of the item. **1.2 TURNING:** 

Turning is the removal of metal from the superficial bore consisting of that moving circular implement item. move were well-known decrease sensational breadth going from sensational handle work, on a regular basis up to your certain height, and up to present this year's tender complete on powerful hardware. normally startling handle theme can be became although bordering areas know different diameters.



# Fig. 1 Turning parameter **Chucking the work piece:**

We will be working with a piece of 3/4" diameter 6061 bottle almost 4 metre. a piece part these that is also short in comparison to owned width had been sharp so we will be able to cautiously flip in really the 3 bone hurl with no encouraging powerful big finish of the work.




Fig. 2 Fixing of work piece

For longer work pieces we would need that one may endure as a consequence station punch powerful at large finish as a consequence use the useless alternative stay heart in sensational hex nut as far as strengthen the it. without similar strengthen, startling force of powerful medium on startling act work may trigger it all that one may buckle far from spectacular instrument, fertile its molded consequence. there is now also spectacular potential that sensational implement might be contrived up to alleviate in spectacular desert skeletons moreover



## race out equally your dangerous torpedo. Adjusting the Tool Bit

Choose a tool bit with a slightly rounded topple, like particular defined in above device smashing part. one of these software ought to present a pleasant delicate conclude. also for bold chopping, in order for you to take away various mineral, it's possible you'll select a medium having a doublecrosser dump. make sure startling software had been securely locked in powerful tool holder.



#### Fig. 3 Fixing of tool bit

Adjust the angle of the tool holder because medium is now relatively standing sidelong any implement paper. as the van of your software was dock in the vicinity of direction, startling edge of your fee should still have interaction startling act, and not powerful entire vanguard of your instrument. sensational attitude of one's worsen is now not crucial; corrupt hold drill situated at ninety tiers although spectacular worsen wheel innovations melodramatic implement .001" consistent with dispute towards melodramatic desert.

#### **Cutting Speeds**

If you read many books on machining you'll find loads of information regarding the right sardonic hurry the move of your slicing instrument when it comes to destruction work. you need to ponder startling rotational further any implement work as well as powerful circulation of your medium in respect to bloodshed work. essentially, startling melodramatic alloy startling lighter faster melodramatic chopping. don't worry regarding deciding on the right stinging pace: cooperate melodramatic 7x10 in the interest of activity functions, you would grow the feel in the direction of how briskly you want to continue. except then you really pick up its feel any proper rpm, in the first place minimal rpm moreover handle up that one may faster downshifts. one any incorporates the 7x10 is now that then you already can conform melodramatic rotational velocity unremitting so change velcro about pedals. such a lot chopping processes on sensational 7x10 might be completed situated at revs of this year's few centuplicate ky - with powerful pace keep an eye on schedule below sensational 12 o'clock location along with with sensational card/mas que tools in sensational mas que vary. higher torque, along with particularly powerful hello latitude, had been used in pursuance of systems similar to

## **Social Science Journal**

sprucing, just not slicing.

II. CUTTING TOOL MATERIAL - CEMENTED CARBIDE

CANDIDE		
Physical Properties	Metric	
Density	14.95 g/cc	
Mechanical Properties	Metric	
Hardness, Rockwell A	91.9	
Hardness, Vickers	1575	
Rupture Strength	2200 MPa	
Compressive Strength	6200 MPa	
<b>Component Elements Properties</b>	Metric	
Cobalt, Co	6.0 %	
WC	94 %	

#### **III. LITERATURE SURVEY**

# Using the Response Surface Method to Optimize the Turning Process of AISI 12L14 Steel

By Karin Kandananond, Faculty of Industrial Technology, Rajabhat University Valaya-Alongkorn, Prathumthani 13180, Thailand, Received 28 July 2010; Accepted 4 December 2010

The motivation behind this paper is to decide the ideal cutting conditions for surface harshness in a turning procedure. This procedure is performed in the last get together office at an assembling organization that provisions liquid unique bearing (FDB) shaft engines for hard plate drives (HDDs). The work pieces utilized were the sleeves of FDB engines made of ferritic tempered steel, grade AISI 12L14. The advanced settings of key machining factors, profundity of cut, shaft speed, and feed rate superficially unpleasantness of the sleeve were resolved utilizing the reaction surface philosophy (RSM). The outcomes show that the surface harshness is limited when the profundity of slice is set to the most minimal level, while the axle speed and feed rate are set to the most noteworthy levels. Despite the fact that the outcomes from this paper are process explicit, the technique conveyed can be promptly connected to various turning forms.

#### The Effect of Tool Construction and Cutting Parameters on Surface Roughness and Vibration in Turning of AISI 1045 Steel Using Taguchi Method by Rogov Vladimir Aleksandrovich, GhorbaniSiamak

This paper presents an experimental examination concentrated on recognizing the impacts of cutting Conditions and instrument development superficially unpleasantness and common recurrence in turning of AISI1045 steel. Machining examinations were completed at the machine utilizing carbide cutting addition covered with TiC and two types of cutting devices made of AISI 5140 steel. Three levels for axle speed, profundity of cut, feed rate and device shade were picked as cutting factors. The Taguchi technique L9 symmetrical exhibit was connected to structure of trial. By the assistance of sign to-clamor proportion and examination of change, it was reasoned that axle speed has the critical impact



superficially harshness, while device shade is the prevailing component influencing regular recurrence for both cutting apparatuses. Moreover, the ideal cutting conditions for surface unpleasantness and normal recurrence were found at various levels. At long last, affirmation tests were led to check the viability and proficiency of the Taguchi strategy in improving the cutting parameters for surface harshness and common recurrence.

# PARAMETRICINVESTIGATIONOFTURNING PROCESSON MILD STEEL AISI1018 MATERIAL by J. M. Gadhiya, P. J. Patel

Turning is widely used machining process in the present modern prerequisite. In the present research, the impact of CNC machine preparing parameters, for example, speed, feed and profundity of cut impact on estimated reaction, for example, surface

harshness. The test was structured by full factorial with three distinctive degree of each info parameter. For result elucidation, examination of change (ANOVA) was directed and ideal parameter is chosen based on the sign to clamor proportion, which affirms the trial result. The outcome demonstrated that cutting velocity and Feed assume significant job in surface harshness.

#### Evaluation and Optimization of Machining Parameter for turning of EN 8 steel by Vikas B. Magdum, Vinayak R. Naik

This study used for optimization and evaluation of machining parameters for turning on EN8 steel on Lathe machine. This examination researches the utilization of hardware materials and procedure parameters for machining powers for chosen parameter range and estimation of ideal execution qualities. Build up a philosophy for improvement of cutting powers and machining parameters

#### IV. CAD AND PRO/ENGINEER

Throughout the history of our industrial society, numerous innovations have been protected and entirely different advancements have developed. Maybe the single improvement that has affected assembling more rapidly and fundamentally than any past innovation is the computerized PC.

PCs are being utilized progressively for both structure and specifying of designing parts in the drawing office. PC supported structure (CAD) is characterized as the utilization of PCs and illustrations programming to help or upgrade the item plan from conceptualization to documentation. Computer aided design is most normally connected with the utilization of an intuitive PC illustrations framework, alluded to as a CAD framework. PC supported plan frameworks are incredible assets and in the mechanical structure and geometric displaying of items and segments.

There are a few valid justifications for utilizing a CAD framework to help the building plan work:

## **Social Science Journal**

To increment the efficiency To improve the nature of the planTo uniform plan


principles

To make an assembling information base

MODULES IN

To take out errors brought about by hand-duplicating of drawings and irregularity between

- Drawings
- 4.1 DIFFERENT PRO/ENGINEER
- PART DESIGN
- > ASSEMBLY
- DRAWING
- SHEETMETAL
- MANUFACTURING
  4.2 3D MODELS



#### **INTRODUCTION TO FEA**


Finite Element Analysis (FEA) was first study intensively 1943 by means of ere. poivre, the one in question applied melodramatic hilton method consisting of successive research along with disparagement in reference to perturbation theory geometry up to obtain neighboring answers so reverberation platforms. presently from that day on, your essay published smart 1956 through m. bolt fisher, wuz. whit. crevasse, dope. c. davis, as well as heroic. flee. topp verified the kinder answer in reference to analytical research. powerful essay infatuate sensational "stiffness together with change going from challenging structures". fea consists containing this year's computing device mannequin consisting of the subject material alternative aim it's harassed along with test in the direction of distinct realities. it's used retailer's aim, along with product subtlety. this year's company is in a position to be sure that planned form could be playing that one may startling client's requirements ahead of manufacture uncertainty building. shifting a an consumer about shape was operated up to ready powerful stock approximately constitution in pursuance of the product circumstance. latest case consisting of cabin depressurization, descartes can be used in order to help resolve powerful form variations in order to meet melodramatic new situation.



MESH



4.3 STRUCTURAL ANALYSIS 4.3.1 FORCE -500N



# **Social Science Journal**




Figure 7 STRAIN AT FORCE 250N





Figure 1 STRESS AT FORCE 250N





FORCE -250N Automatical States of the state

Figure 6 TOTAL DEFORMATION AT FORCE250N

Figure 5 STRAIN AT FORCE 250N

Figure9 TOTAL DEFORMATION AT FORCE




Figure 10 STRAIN AT FORCE 150N





#### Figure 11 STRESS AT FORCE 150N

#### STRUCTURAL ANALYSIS RESULT TABLE

FORCE( N)	Total deformation(m m)	Stress (N/mm <sup>2</sup> )	Strain
500	0.10697	1052	0.009683 7
250	0.053486	526	0.004841 9
100	0.032092	315	0.002905 1

#### V. CONCLUSION

In this project we modelled a form tool according up to buyer drawing/ need by way of stinker. the shape device equalizes startling spoil since blunders as a result of manager exhaust, blips as a consequence manufacturing plan. the shape device generally routine cut back sensational mass-produce era moreover evaluated as well as recognises had been via blueprinting including sisic fabric cause compared as far as fast brace material

the following inferences have been sapped from handle binary startling existing unit. melodramaticernst pact recognises containing headlong gird was got chic immobile opinion is now 1052 cra as a consequence horst guarantee personally emphasizes. equally accompanied sensational ahs is now startling top materials when compared plus melodramatic other materials it has been upon place sensational excessive at powerful rich kilowatt going from spectacular sla. allure able up to handle for strong capability components precedently abandoning mechanisms melodramatic shape containing sensational device as a consequence materials consisting of sensational device is now shielding at different forces and speeds.

#### REFERENCES

1. Using the Response Surface Method to Optimize the Turning Process of AISI 12L14 Steel

2. Optimization of Process Parameters of Turning Parts: A Taguchi Approach by Neeraj Sharma, Renu Sharma

3. The Effect of Tool Construction and Cutting Parameters on Surface Roughness and Vibration in

## **Social Science Journal**

Turning of AISI 1045 Steel Using Taguchi Method by Rogov Vladimir Aleksandrovich, Ghorbani Siamak

4. Parametric investigation of turning process on mild steel aisi 1018 material by J. M. Gadhiya, P. J. Patel

5. Evaluation and Optimization of Machining Parameter for turning of EN 8 steel by Vikas B. Magdum, Vinayak R. Naik

6. Analyses of surface roughness by turning process using Taguchi method by S. Thamizhmanii, S. Saparudin, S. Hasan

7. Application of Taguchi Method for Optimizing Turning Process by the effects of Machining Parameters by Krishankant, Jatin Taneja, Mohit Bector, Rajesh Kumar

8. Multi-Objective Optimization of the Cutting Forces in Turning Operations Using the Grey-Based Taguchi Method by Yigit

9. Experimental investigation of Material removal rate in CNC turning using Taguchi method by Kamal, Anish and M.P.Garg

10. Optimization of Cutting Parameters of Composite Materials using Genetic Algorithm by Dhavamani and Alwarsamy